

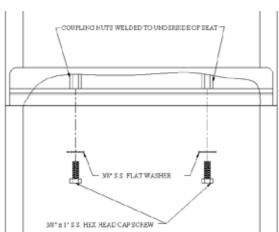
GENERAL INSTALLATION INSTRUCTIONS - Cabaret Table Set

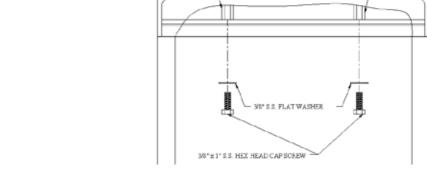
PLEASE READ THESE STEPS BEFORE PROCEEDING

Included with your Cabaret Table Set is the following hardware:

CHAIR

- Four (4) 14 1/2" Square Seats
- Sixteen (16) 3/8" x 1" Stainless Steel Hex Head Bolt
- Sixteen (16) 3/8" Stainless Steel Flat Washers
- 1. Match up nuts welded on the underside of seat with holes on the chair base.
- 2. Place the 3/8" flat washer over 3/8" x 1" hex head bolt and tighten. The washer should be between the bolt and the chair.



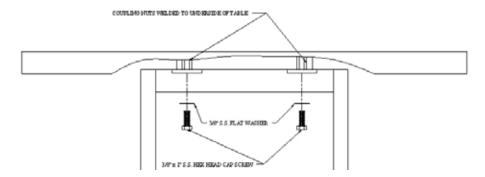


TABLE

- One (1) 30" Square Steel Table Top
- Four (4) 3/8" x 1" Stainless Steel Hex Head Bolt
- Four (4) 3/8" Stainless Steel Flat Washers

Please abide by the following installation instructions:

- 1. Match up nuts welded on the underside of table with holes on the table base.
- 2. Place the 3/8" flat washer over 3/8" x 1" hex head bolt and tighten. The washer should be between the bolt and the table base.



670 Mercer Road • Butler, PA 16001-1840

Toll-free: 1-800-284-8208 • Phone: 724-284-1213 • Fax: 724-284-1253